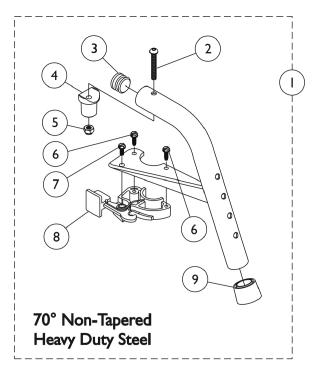
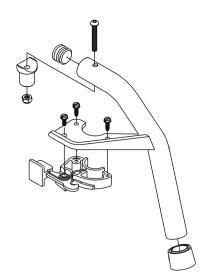
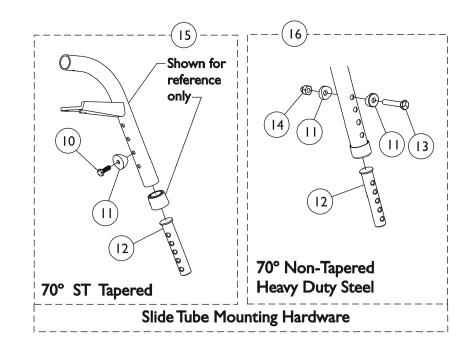
## Footrest Support Assemblies Sector Style





70° ST Tapered



## **Footrest Support Assemblies Sector Style**

Item				Quantity Per	
Number	Note	Part Number	Description	Package	Assembly
1	A,C,F	8881053149	Footrest Support Assembly, 70 Degree	1	1
			Non-Tapered Heavy Duty, Sector, Color - Right		
1	A,C,F	8881053148	Footrest Support Assembly, 70 Degree	1	1
	, 5 -	000400000	Non-Tapered Heavy Duty, Sector, Color - Left		
1	A,D,F	8881026996	Footrest Support Assembly, 70 Degree Tapered, Sector, Color - Right	1	1
1	A,D,F	8881026997	Footrest Support Assembly, 70 Degree, Tapered,	1	1
	7 ,,_ ,.		Sector, Color - Left		
2		1001762	Screw, Socket Button Head (1/4-20 x 1-3/4")	1	1
3	J	1029501	Plug Button, Black (1")	1	1
3	J	1056328	Plug Button, Black (1")	1	1
4		1017148	Pivot, Footrest	1	1
5		1025736	Locknut (1/4-20)	1	1
6		1025451	Screw, Slotted Hex Washer Head (#10-32 x 5/8")	1	2
7		1017423	Screw, Slotted Hex Washer Head w/ Patch (#10-32 x 1/2")	1	1
8		1025454	Housing, Latch - Right	1	1
8		1025455	Housing, Latch - Left	1	1
9		1026124	Collar, Anti-Rattle	1	1
10		1045267	Screw, Hex Head w/ Patch (1/4-20 x 3/4")	1	1
11	В	1026099	Spacer, Coved (1/4 x 11/16 x 1/2")	1	1
12	I	1020534	Insert, Threaded	1	1
13		1070759	Screw, Hex Head (1/4-20 x 1-1/2")	1	1
14		1044214	Nut, Hex with Nylon Cap (1/4-20)	1	1
15	G	1026703	Kit, Pivot/Slide Tube Mounting Hardware (Pair)	1	1
16	Н	1057846	Kit, Pivot/Slide Tube Mounting Hardware (Pair)	1	1
	E	1026987	Guard, Impact (8" L)	1	1

NOTE: A - Specify frame color when ordering. See page titled "Frame Finishes and Touch-Up Paints."

- B Item 16 takes 2 per assembly
  C Uses Item Number 3, Plug Button 1029501
  D Uses Item Number 3, Plug Button 1056328
  E Not Shown. For 70 deg. Tapered Footrest.

- F Includes items 2-9
- G Includes items 10-12
- H Includes items 11-14
- I As of 8/15/03, the Threaded Insert was revised from 3 to 5 Holes. Threaded Insert is Backward Compatible and does not require ordering in Pairs.
- J See item #1 footnote C or D for Front Rigging Plug Button usage.