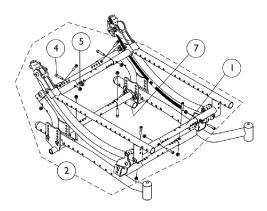
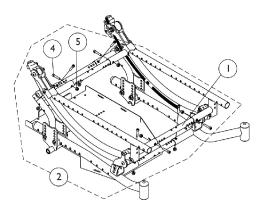
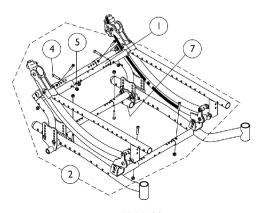
# **Crossbrace Tubes and Hardware**



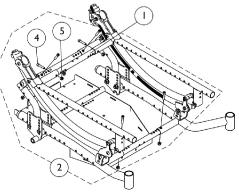
I 164100 Crossbrace Tube Mounting Hardware



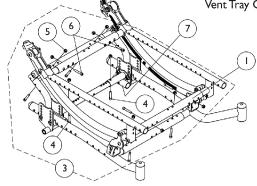
I 164100 Crossbrace Tube Mounting Hardware with Vent Tray Option



I164100 Crossbrace Tube Mounting Hardware with Contracture Footrest Option



I164100 Crossbrace Tube Mounting Hardware with Contracture Footrest and Vent Tray Option



I 164101 Crossbrace Tube Mounting Hardware with Heavy Duty Option

# **Crossbrace Tubes and Hardware**

Item				Quantity Per	
Number	Note	Part Number	Description	Package	Assembly
1		See Chart	Crossbrace Tube Kits - Non-Heavy Duty	1	1
1		See Chart	Crossbrace Tube Kits - Heavy Duty	1	1 1
2	Α	1164100	Kit, Crossbrace Tube Mounting Hardware, Non-Heavy Duty	1	1
4			Screw, Socket Head (1/4-28 x 1-1/4")	1	10
5			Locknut (1/4-28)	1	10
3	В	1164101	Kit, Crossbrace Tube Mounting Hardware, Heavy Duty	1	1
4			Screw, Socket Head (1/4-28 x 1-1/4")	1	2
5			Locknut (1/4-28)	1	10
6			Screw, Socket Head (1/4-28 x 1-1/2")	1	8
7		1150930	Bracket, Crossbrace and Anti-Tipper Receiver, Black	1	2

NOTE: A - The hardware was created to be used with all options. Some variations may not require all the hardware. Use for 12" - 22" wide Non-Heavy Duty chairs

### **#1 Crossbrace Tube Kits - Non-Heavy Duty**

#### Kits were created to be used with all options. Some variations may not require 5 crossbrace tubes

Seat Width Range	Crossbrace Tube Kit	Crossbrace Tube Mounting Hardware Kit
12" - 16" Wide	1164092	1164100
14" - 18" Wide	1164093	1164100
16" - 20" Wide	1164094	1164100
18" - 22" Wide	1164095	1164100
20" - 24" Wide	1164096	1164101

## **#1 Crossbrace Tube Kits - Heavy Duty**

#### Kits were created to be used with all options. Some variations may not require 5 crossbrace tubes

Seat Width Range	Crossbrace Tube Kit	Crossbrace Tube Mounting Hardware Kit
14" - 18" Wide	1164097	1164101
16" - 20" Wide	1164098	1164101
18" - 22" Wide	1164099	1164101
20" - 24" Wide	1164096	1164101

B - The hardware was created to be used with all options. Some variations may not require all the hardware. Use for 14" - 24" wide Heavy Duty and 20" - 24" wide Non-Heavy Duty chairs